



TABLE OF CONTENTS

	Open access to JRC research infrastructures
0	Nanobiotechnology laboratory
0	European Laboratory for Structural Assessment21Hopkinson bar facility22Reaction Wall24
0	Energy storage research infrastructure27Battery energy storage testing28Fuel cells and electrolyser testing facilities31Gas tank testing facility32
0	European research infrastructure for nuclear reaction, radioactivity, radiation and technology studies in science and applications
0	Actinide User Laboratory45Properties of actinide materials under extreme conditions46Fuels and material research49Hot cell laboratory50
0	Laboratory for environmental & mechanical materials assessment53Assessment of nuclear power plants core internals54Liquid Lead Laboratory57Micro-Characterisation Laboratory58Structural materials performance assessment laboratories61

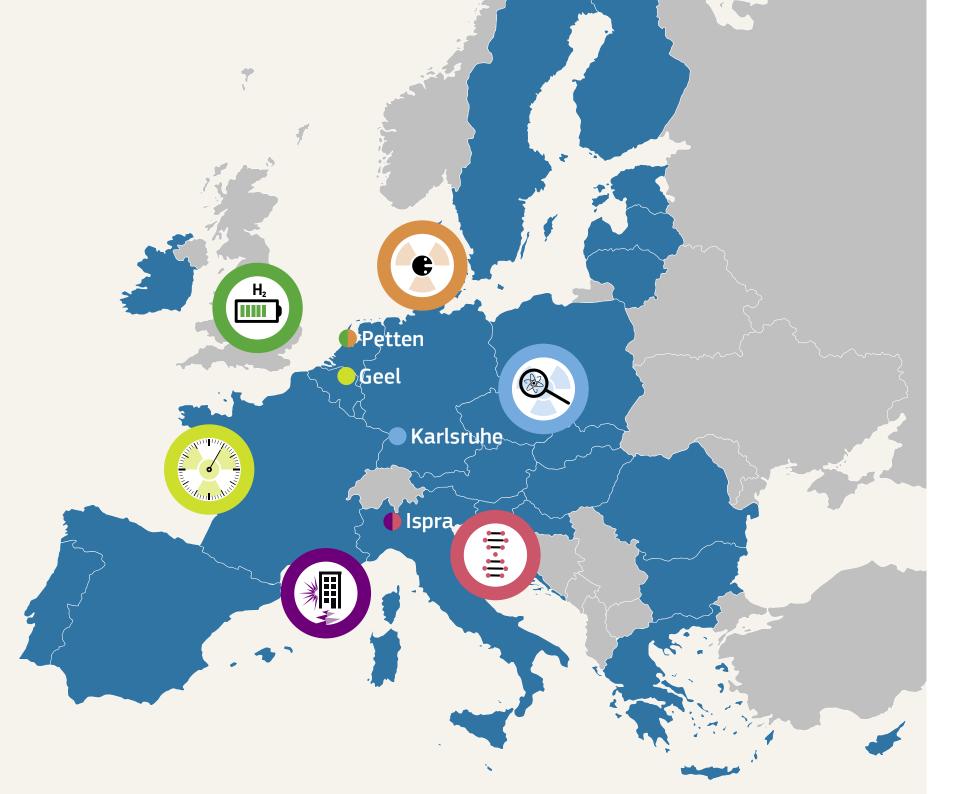
Open access to JRC research infrastructures

he European Commission's Joint Research Centre (JRC) gives leading researchers from across Europe and beyond access to its world-class facilities and laboratories, enabling state-of-the-art experimental research, collaboration and capacity building with a European dimension. It does so through the programme for open access to JRC research infrastructures.



The JRC is the science and knowledge service of the European Commission. The JRC employs scientists to carry out research providing independent scientific advice and support to EU policy, tackling the big challenges our societies are facing today.





The JRC hosts 56 high-value research infrastructures, most of which are unique at European and international level. Of these, 39 can open access to external users in various fields of science: nuclear and radiological; These can be summarised as follows: chemistry; biosciences and life sci- • Access to JRC research infrastrucences; physical sciences and ICT. JRC's research infrastructures are located in Ispra (Italy), Geel (Belgium), Karlsruhe (Germany) and Petten (The Netherlands). These infrastructures (i.e. laboratories) are fit for experi- • Research infrastructures attract mental work generating data for users' analyses.

The main objectives of opening access to JRC research infrastructures are to:

- Establish a fair, clear and transparent procedure for giving access to external users of the JRC's physical research infrastructures:
- tial of JRC physical research infrastructures in collaboration with researchers and industry.

Benefits of accessing JRC research infrastructures

Granting access fulfils scientific needs and provides benefit to the research of external users accessing JRC facilities.

- tures based on open calls for competitive access allows European users not traditionally engaged with the JRC to have access through a transparent procedure;
- talent and stimulate innovation and development. Enabling access to JRC research infrastructures enhances competitiveness, through pre- and co-normative research, and contributes to bridging the gap between research to industry, e.g. through the setting up of demonstration projects for product validation;
- Maximise the use to the full poten- Access to JRC research infrastructures contributes to the dissemination of knowledge, improves related methods and skills, provides educa-

Open access to JRC research infrastuctures Open access to JRC research infrastuctures

laboration at European level:

 Granting access within a structured framework maximises the return on taxpavers' funded investment that the JRC has made on its research infrastructures, making them available to external users in view of the Europe.

Modes of access to JRC research infrastructures

The JRC opens its research infrastructures to users from academia and re- Proposals in the relevance-driven acsearch organisations, industry, small and medium enterprises (SMEs), and Selection Committee composed of exmore in general to the public and pri- perts from academia and research vate sector from institutions located in EU Member States¹ and countries associated to the EU Research Pro- to scientific implementation, collabora-

tion and training and fosters col- gramme Horizon 2020 (for nuclear. countries associated to the Euratom Research Programme).

> Access is offered in two access modes: relevance-driven and market-driven

The **relevance-driven mode** is mainly opened to academia and SMEs following a peer review selection of proposlimited resources now existing in als responding to an open call. Users pay the additional costs of access and the generated data is opened for free dissemination after an 18-month embargo period.

> cess mode are peer-reviewed by a User institutions at European level. The evaluation is carried out with regard tion and access to new users, strategic relevance to the JRC and strategic importance for Europe. The procedure for submission and evaluation of proposals is published in https://ec.europa.eu/ irc/en/research-facility/open-access/ framework

The **market-driven mode** is mainly directed to industry. The calls are opened on a continuous basis and pro- • For nuclear research infrastructures, posals are selected by the JRC. Users pay the full costs of access and data are not openly disseminated.

The JRC facilitates access in the relevance-driven mode

The JRC waives the access costs to non-nuclear research infrastructures. under certain conditions, to institutions located in countries eligible for widening actions under the Horizon 2020 specific objective "Spreading Excellence and Widening Participation". Access to nuclear research infrastructure is free of charge.

The JRC also supports the travel and als internally selected by the JRC. subsistence of users visiting JRC research infrastructures, subject to the availability of funds, personnel and other resources:

• For non-nuclear research infrastructures, to users from institutions located in countries eligible for the widening actions under the Horizon 2020 specific objective "Spreading

to users from institutions located in Members States and countries assogramme, as part of the pilot action on open access to JRC research infrastructures in the field of nuclear safety.

Training and capacity building at JRC research infrastructures

The JRC provides training and capacity building to researchers and technicians from institutions in Member States and countries associated to the EU Research Programme Horizon 2020. It does so through the opening of calls for propos-

Successful proposals allow users to visit JRC research infrastructures for short periods to be trained by JRC staff on the operation, use and capabilities of its non-nuclear research infrastructures.

The programme enhances the skills of users from institutions operating

Excellence and Widening Participa- or planning to build or upgrade research infrastructures similar or complementary to those of the JRC. The programme also creates awareness for potential users to submit proposals to ciated to the Euratom Research Pro- carry out experimental research under the programme for open access to JRC research infrastructures.

> Access for training and capacity building is free of charge and the JRC provides support for travel and subsistence under the same conditions as for the open access programme.

¹ Footnote: The UK shall participate in the Union programmes and activities open to its participation as listed in Protocol I (i.e. Programmes and activities in which the UK participates). Protocol I will be adopted by the Specialised Committee on Participation in Union Programmes, identifying the Union programmes and activities in which the UK shall participate and lay down the duration of participation. The UK will be eligible to participate in 2021 in the open access to JRC research infrastructure programme once its participation in Horizon Europe is included in Protocol I

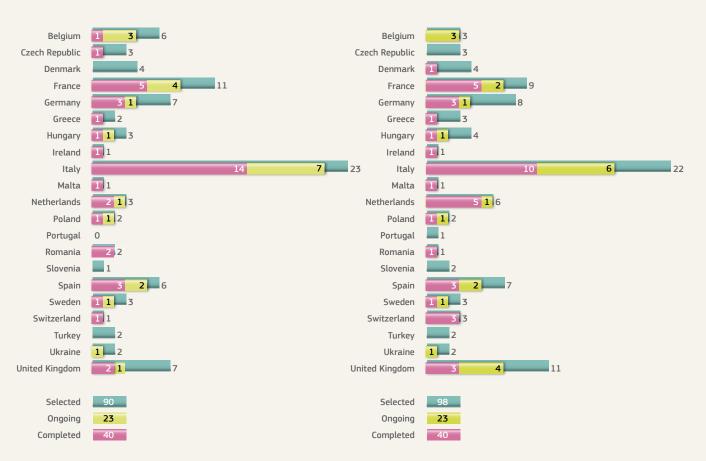
Open access to JRC research infrastuctures

Open access to JRC research infrastuctures

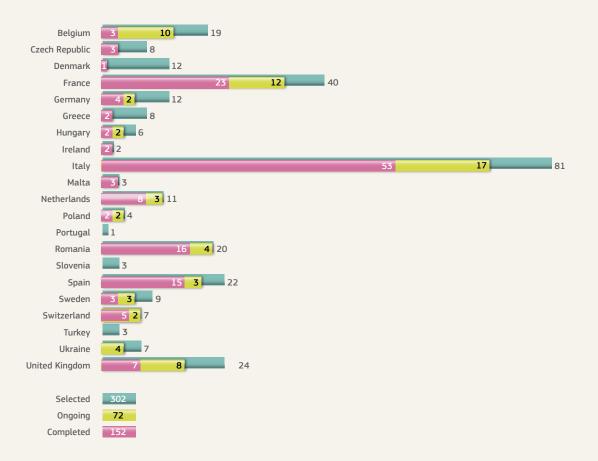
Access to JRC research infrastructures from 2017 until end of 2020







Number of users per country of applicant institutions



Implementing the programme

Since 2017, 17 research infrastructures in the non-nuclear and nuclear fields have opened access to external users at the JRC sites of Ispra, Karlsruhe, Petten and Geel. They are:



Laboratories with expertise in biosciences, life sciences and interdisciplinary sciences (NanoBiotech, Ispra)

Nanobiotechnology laboratory



European Laboratory for Structural Assessment (ELSA, Ispra)

- Reaction Wall (ELSA-Reaction Wall)
- Hopkinson bar facility (ELSA-Hop-Lab)



Energy storage research infrastructures (Energy Storage, Petten)

- Battery energy storage for safe electric transport (BESTEST)
- Fuel cells and electrolyser testing facilities (FCTEST)
- Gas tank testing facility (GasTef)



European research infrastructure for nuclear reaction, radioactivity, radiation and technology studies in science and applications (EUFRAT, Geel)

- Neutron time-of-flight facility for high resolution neutron measurements (GELINA)
- Underground Laboratory for ultralow-level gamma-ray spectrometry (HADES)
- Tandem accelerator based fast neutronsource (MONNET)
- Radionuclide metrology laboratories (RADMET)



Actinide User Laboratory (ActUsLab, Karlsruhe)

- Properties of actinide materials under extreme conditions (PAMEC)
- Fuels and material research (FMR)
- Hot cell laboratory (HC-KA)



Laboratory for environmental & mechanical materials assessment (EMMA, Petten)


- Assessment of nuclear power plants core internals (AMALIA)
- Liquid Lead Laboratory (LILLA)
- Micro-Characterisation Laboratory (MCL)
- Structural materials performance assessment laboratories (SMPA)

|12|

Statistics of the selected projects

User institutions: countries associated to H2020 vs. EU Member States


5 % Institutions from countries associated to H2020



95 % Institutions from EU Member States

Type of institution


8 % SME/Industry



92 % Academia/Research institutions

User distribution by gender

42 % Female



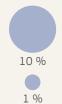
58 % Male

To date the JRC has launched 49 calls in the relevance-driven mode and 6 calls in the market-driven mode. Proposals are submitted to the JRC by a consortia of one or more user institutions, each coordinated by a lead user institution. Consortia of selected proposals sign a research infrastructure access agreement with the JRC that regulates the access conditions, rights and obligations between the JRC and the user institutions.

- 104 eligible proposals submitted to Training and capacity building the JRC
- 90 selected proposals
- 63 lead users signed agreements with the JRC
- **98** user institutions from the proposals having signed agreements with the JRC
- **224** users from the proposals having signed agreements with the JRC
- 17 countries from the proposals having signed agreements with the JRC
- **40** user access projects that have been completed
- **42** % of female applicants
- **8** % of business participation
- **5** % countries associated with H2020

In 2019 the nanobiotechnology laboratory launched its first call under the 'framework for training and capacity building at JRC research infrastructures'. Seven proposals were selected giving access to 20 users from 7 user institutions from Armenia, Bosnia and Herzegovina, Serbia, Switzerland and Turkey.

A second call from the nanobiotechnology laboratory closed in March 2020, resulting in 9 selected proposals giving access to 29 users from 9 user institutions from Armenia. Bosnia and Herzegovina, Moldova, Serbia, Turkey and Ukraine.





Nanobiotechnology laboratory

he JRC nanobiotechnology laboratory has state-of-the-art facilities for interdisciplinary studies, with a special emphasis on the characterisation of nanomaterials, nanomedicines, advanced materials, and micro(nano)plastics. Our institutional work focuses on developing a science-based understanding of the physico-chemical properties of these materials and their interactions with biological systems.



We have a multidisciplinary team of scientists, including chemists, physicists, biologists, and materials scientists with extensive experience in the fields of physico-chemical characterisation of materials and nanobiosciences.

User institutions can conduct a range of research activities, from experimental proof-of-concept studies to the testing/optimisation of developing technologies. The laboratory is also the pilot facility for the training and capacity building project.

Open access to NanoBiotech: https://youtu.be/HauMN49GAIg

A team from the University of Brescia came to the JRC nanobiotechnology laboratory to characterise SUNSPACE, a new air filtration system that uses industrial waste materials to filter out PM10 and PM 2.5 (particulate matter e.g. dust, car fumes, etc.). Until now, the only sustainable solution for similar air filtration designs is to use vegetation. The team tested the most widely-used air filtration systems against SUNSPACE, finding that SUNSPACE takes longer to become saturated when filtering out air pollution. Thanks to the experiments held at the JRC, the University of Brescia could complete the study on their new and promising air filtration system.

"

The two most remarkable aspects of the access to the research infrastructure were, in my opinion, the complementarity of the available techniques and the competences of the researchers/officers. Thanks to this very special combination, the period I spent at the JRC was so fruitful and motivating that I wished I could work more and for a longer period in such a context.



The nanobiotechnology laboratory

Acronym: NanoBiotech

Priority topics

- Nanomaterial characterisation including their interactions with biological systems (culture media, proteins, etc.)
- Detection of nanomaterials and micro(nano)plastics in complex matrices
- Surface chemical analysis of materials, including nanomaterials, surface modification and nano-fabrication
- Characterisation of interactions of nanomaterials/nanomedicines/ micro(nano)plastics with biological systems based on in vitro biocompatibility studies
- Biocompatibility studies including cytotoxicity, genotoxicity, immunotoxicity, and uptake studies
- Biomolecular interaction studies, characterisation of antibodies and antigens, bio-interfaces characterisation
- Advanced material characterisation for non-bio-applications (energy, transport, circular economy, environment, etc.)

Virtual tour NanoBiotech: https://visitors-centre.jrc.ec.europa.eu/en/media/virtualtours/take-virtual-tour-nanobiotechnology-laboratory



User institutions

- Autonomous University of Madrid
- Basque Research and Technology Alliance - CIDETEC
- British National Physical Laboratory
- Water Research Institute CNR
 Palanza
- University of Bologna
- Institute for Genetic and Biomedical Research - CNR Milan
- Institute for Macromolecular Studies
 CNR Milan
- Institute of Biophysics CNR Pisa
- Italian National Institute of Health
- ITENE Packaging, Transport and Logistics Research Center
- Lyon Institute of Nanotechnology -CNRS
- NanGenex Druggability Technologies
- Polytechnic University of Turin
- University of Nice Sophia Antipolis
- University College Dublin
- University College London
- University of Brescia
- University of Ferrara
- University of Insubria

- University of Kent
- University of Malta
- University of Milan
- University of Milan-Bicocca
- University of Turin
- Utrecht University

Training and capacity building:

- Anadolu University
- Centre of Microelectronic Technologies, Institute of Chemistry, Technology and Metallurgy (ICTM)
- Hacettepe University
- Institute of Food Biotechnology and Genomics (NAS)
- Institute of Food Technology in Novi Sad
- Nicolae Testemitanu State University of Medicine and Pharmacy
- Technical University of Moldova
- University of Belgrade
- University of Geneva
- University of Novi Sad
- University of Sarajevo
- Yerevan State University





European Laboratory for Structural Assessment

he European Laboratory for Structural Assessment (ELSA) offers two facilities as part of the programme for open access to JRC research infrastructures:

- the world's largest Hopkinson bar facility (HopLab), which is used to study materials and structural components to very fast dynamic loads, such as those due to blasts and impacts, where knowledge of the material behaviour under high strain-rates is necessary; and
- the ELSA Reaction Wall (Europe's largest), which is used to test the vulnerability of buildings to earthquakes and other threats to structural stability.

ADOBE Finding a safe, strong building solution: https://youtu.be/GypN316FALw

Researchers from the Netherlands came to the JRC to run experiments at the HopLab. They needed this machine to test the resistance of adobe 'mud brick' materials against blasts or explosions. Adobe structures are found all over the world, especially in places involved in military conflicts or prone to natural hazards. With the results of their experiments, the researchers can help give soldiers on peacekeeping missions more information on how well the buildings they are operating in can protect them.




Hopkinson bar facility Acronym: ELSA HopLab


The Hopkinson bar facility is used for the study of materials and structural components to very fast dynamic • Dual-use (defence/security) applicaloads, such as those due to blasts and impacts, where knowledge of the ma- • Material/structural component testterial behaviour under high strain-rates is necessary.

The laboratory has unique features with respect to the magnitude of the applied forces and the large size of the **User institutions** specimens to be tested.

- Security of buildings and protection of public spaces against explosion
- ing at high loading-rate conditions (blast, impact) and high/low temperatures

- Delft University of Technology
- ENSTA Bretagne
- ETH Zurich
- European Organization for Nuclear Research - CERN
- I-Cube Research
- Imperial College
- Netherlands Defence Academy
- Netherlands Ministry of Defence
- Rolls Royce
- Ruhr-University Bochum
- TNO Defence Safety and Security
- University of Applied Sciences and Arts of Southern Switzerland
- University of Edinburgh
- University of Oxford





Reaction Wall

Acronym: ELSA Reaction Wall

The central feature of the European Laboratory for Structural Assessment • Design and retrofit for resilience (e.g., is the Reaction Wall. It consists of a reinforced concrete vertical wall and a horizontal floor rigidly connected together to test the vulnerability of buildings to earthquakes and other threats • Safety of built infrastructure against to structural stability.

The unique dimensions and testing • New materials and technologies capabilities of the Reaction Wall permit bi-directional testing of real size multi-storey buildings and critical elements of even larger structures, such as bridges.

- Safe and green renovation of buildings for the New European Bauhaus
- modular construction, damage-free structures, influence of non-structural elements, cumulative damage, ageing construction)
- multiple hazards
- (e.g., design for deconstruction, multifunctional building envelopes, structural glass, biodegradable and sustainable materials, advanced manufacturing)

Energy storage research infrastructures

nergy storage has been part of the energy system for decades, but it is with the emergence of new storage technologies and the need to integrate more renewable energy sources into the power system that the sector is faced with new challenges – and opportunities. Research and technological development and innovation are needed to anticipate future trends and to enable the wider application of energy storage technologies. Scientists at the JRC are determined to support these developments to facilitate the transition towards a low-carbon energy system.

The share of renewable energy in the European electricity sector is expected to increase from 27% today to close to 50% in 2030. Large quantities of renewable energy of fluctuating and intermittent nature – like wind and solar power – will need to be produced if Europe is to reach its energy and climate commitments. Energy storage presents one of the solutions to managing the excess energy, making it possible to store electricity during low electricity.



Acronym: FCTEST


The fuel cells and electrolyser testing facilities laboratory is situated at the JRC site of Petten. It was established to support developments in regula- tive ambient humidity (up to 95 %), and tion, codes and standards through the validation of testing procedures and measurement methodologies for the performance assessment of fuel cells. • Testing of electrolyser and/or

It is also used in the fuel cell and hydrogen joint technology initiative for pre-normative research and harmonisation of fuel cell and electrolyser test protocols and testing methodologies • Testing of power devices and their experimental validation.

The facility allows testing of low and User institutions high temperature polymer electrolyte • Fincantieri membrane (PEM) fuel cell stacks, com- • H2Boat S.C.a.r.l. ponents and entire systems for up to • Stichting Formula Zero Team Delft 100 kW electrical power in stationary • University of Genoa and transport applications. In addition, • University of Seville

electrolyser cells and high temperature solid oxide cells and stacks can be tested in fuel cell and electrolyser mode. The facility also has capabilities for testing under simulated environmental conditions including temperature, relavibrations and shocks.

- fuel cells (single cells, stacks and small systems)
- Environmental testing of system components sub-systems and systems



Gas tank testing facility Acronym: GASTEF

The gas tank testing facility is located at the JRC site of Petten. It is dedicated to perform safety and performance evaluation of full-scale high pressure tanks used to store hydrogen (H2) or natural gas (CH4). GASTEF is designed to:

- conduct "pneumatic cycling performance test" of the type approval • regulations for hydrogen and natural gas vehicles (UN Regulation 134-ECE "GTR Nr- 13", EU Regulation 406/2010 and UN Regulation 110); and
- simulate a natural gas or hydrogen
 APRAGAZ refuelling station in its main com- • ULLIT S.A. ponents (compressor, hydrogen cooler, dispenser, metering devices) and the interaction with high pressure on-board storage, which allows evaluating from a safety point of view the effect of different refuelling conditions on high pressure components.


Priority topics


- Safety and performance assessment of new concepts of compressed hydrogen and/or natural gas storage tanks
- Assessment of hydrogen refuelling strategies: optimised fuelling protocols; less demanding pre-cooling needs, consequences of out-of-specification fuelling
- Assessment of tank's material compatibility with e.g. high pressure hydrogen or hydrogen-compressed natural gas mixtures

User institutions



Virtual tour GASTEF: https://visitors-centre.jrc.ec.europa.eu/en/media/virtualtours/take-virtual-tour-gas-testing-laboratory





European research infrastructure for nuclear reaction, radioactivity, radiation and technology studies in science and applications

he JRC offers open access to four nuclear laboratories, which allow studies of neutron-induced reactions, irradiations in well-characterised neutron and gamma fields and accurate measurements of radioactivity for science and technology applications:

- A high-resolution neutron time-of-flight facility (GELINA, Geel)
- An Underground Laboratory for ultra-low level gamma-ray spectrometry (HADES, Geel)
- A tandem-accelerator-based fast-neutron source (MONNET, Geel)
- Radionuclide metrology laboratories (RADMET, Geel)

These EUFRAT laboratories offer unique measurement and training opportunities to both young and experienced nuclear scientists and engineers, as well as to SMEs. So far, more than 100 researchers from EU Member States have participated in experiments from the open access programe, 25% of which were young students.

Neutron Data: https://youtu.be/sI7LnW-Lzyc

A team of scientists from France and Romania used JRC's GELINA facility to study inelastic scattering reactions with high-energy neutrons, which play an important role in fast nuclear reactor systems. Results from these experiments are essential for the successful development of this new generation of reactors. These advanced nuclear systems have the potential to drastically increase the efficiency of nuclear energy production and significantly reduce the level of nuclear waste produced. Researchers from the Belgian nuclear research centre SCK CEN testify that new results at GELINA are helping them to develop new technologies for future reactors, the transmutation of nuclear waste and the production of radioactive isotopes for medical applications.



The most remarkable aspect of the programme is the straightforward way to access the infrastructure and the willingness of the local scientific personnel in helping with the experiment.

flight facility Acronym: GELINA

GELINA is a strong, pulsed neutron source, producing neutrons over a broad energy spectrum. The neutron source is driven by a 150 MeV electron linear accelerator. The excellent timing characteristics of the facility and an array of flight paths up to 400 m long, allow high-resolution neutron time-of-flight measurements. As many as 10 experiments with neutron beams can be carried out simultaneously.

High-resolution neutron time-of-

GELINA also allows using the highintensity neutron and gamma radiation fields close to the neutron source. Direct irradiations with the electron beam are another possibility.


Priority topics

- Neutron cross-section measurements for safety assessments of present-day and innovative nuclear energy systems
- Measurements of nuclear data standards

- Integral experiments for the validation of nuclear data libraries and testing of nuclear transport codes
- Investigations for a better under- European Organisation for standing of the nuclear fission pro-
- Development of advanced detection methods and scientific concepts in nuclear technology
- Basic physics: nuclear reaction theo • Horia Hulubei National Institute ry, nuclear astrophysics
- Characterisation of materials and objects by neutron resonance anal- • Institut de Radioprotection et de ysis
- High-intensity neutron and gamma- Orsay Nuclear Physics Insitute ray fields for radiation hardness testing and single event upset (SEU) studies
- Cross-section measurements and feasibility studies for medical radionuclide production

User institutions

- Belgian Nuclear Research Centre -
- Commissariat à l'Energie Atomique et aux Energies Alternatives - CEA
- Centre for Energy Research Hungarian Academy of Sciences
- National Agency for New Technologies, Energy and Systainable Economic Development - ENEA
- Nuclear Research CERN
- German National Metrology Institute - PTB
- Helmholtz Zentrum Dresden-Rossendorf
- National Institute for Nuclear Physics - INFN
- Sûreté Nucléaire IRSN
- IN2P3





Underground Laboratory for ultralow level gamma-ray spectrometry Acronym: HADES

The JRC operates a laboratory for ultralow-level radioactivity measurements inside the 225 m deep underground laboratory HADES, which

is located at the premises of the Belgian Nuclear Research Centre. In HADES, the muon flux (secondary cosmic rays) is a factor of 5000 lower compared to above ground, and the flux of protons, neutrons and electrons are reduced to an insignificant level. This

reduction of the cosmic ray flux makes the background in gamma-ray spectrometry measurements significantly lower compared to above ground. Therefore, it is possible to detect very • Characterisation of HPGe-detectors low amounts of radioactivity (sub mBq range). Eleven specially designed high purity germanium detectors are used for the measurements. There is also a scanning station by which the homogeneity of deadlayers in HPGe-

detectors can be studied.

Examples of topics

Ultra low-level gamma-ray spectro- • Canfranc Underground Laboratory metry for:

- Characterisation of reference materials for their radioactive content: e.g. materials used for environmental monitoring; food control; radioactive waste management; earth sciences; archaeology; biology; dating; elec- • Alfred Wegener Institute, Helmtronics; radioecology;
- Tracing processes in nature like ocean currents (input to climate change modelling) and uptake in the food chain;
- Radioecological studies;
- Basic physics experiments in astrophysics and neutrino physics (e.g. search for neutrinoless double beta decay and other rare processes);
- for deadlayer homogeneity.

Report with case-stories from HADES: https://ec.europa.eu/jrc/en/publication/jrc-serving-policy-science-hadesunderground-research-facility-case-

User institutions

- Institute of Nuclear Physics Polish Academy of Sciences
- National Centre for Nuclear Research RC POLATOM
- Swedish Radiation Safety Authority
- Technical University Dresden
- holtz Centre for Polar and Marine Research

HADES: https://europa.eu/!WX48NU


JRC operates a laboratory for ultralow-level radioactivity measurements inside the 225m deep underground laboratory HADES, which is operated by EURIDICE and located at the premises of the Belgian Nuclear Research Centre.




Tandem-accelerator-basedfast-neutron source **Acronym: MONNET**

MONNET is a high-intensity fast neutron source, driven by a vertical 3.5 MV Tandem accelerator producing either continuous or pulsed beams of protons, deuterons or helium ions. Quasi mono- • Investigations for a better underenergetic neutrons are generated in the energy region 0 - 24 MeV by using lithium, deuterium or tritium targets. MONNET may also be used as a photon source or for studies requiring proton, • Advanced methods in nuclear deuteron or alpha beams without the emphasis on neutron production.

- Neutron cross-section measurements for safety assessments of present-day and innovative nuclear energy systems
- Measurements of nuclear data standards
- standing of the nuclear fission process
- Materials research and radiationinduced damage studies
- technologies, safety and security
- Development of advanced detection methods and scientific concepts in nuclear technology
- Dosimetry
- Basic physics





Radionuclide metrology laboratories Acronym: RADMET

The Radionuclide metrology laboratories are equipped with a broad set of instruments used for nuclear decay measurements, determination of related nuclear data and radiological

characterisation of samples and materials. The set-ups, many of them unique in their kind, are used to perform high accuracy measurements of radionuclides in diverse samples ranging from reference materials for environmental monitoring to solutions for primary standardisation of activity. RADMET is among the few laboratories worldwide to provide reference data to the international reference system (SIR) on the most relevant radionuclides. This enables international equivalence and traceability to the SI. In connection to

these measurements the lab is well

equipped for preparing sources dedi-

cated to specific measurements.

Priority topics

- Primary standardisation of radio- National Centre For Scientific activity (the most accurate type of measurements) independent of any • University of Hasselt other radioactivity standard
- · Radiological characterisation of materials and samples (i.e. determination of radionuclides and their activity), e.g. reference materials
- Decay data measurements that are essential for calibrations in routine laboratories, applications in nuclear medicine and many other scientific uses of radionuclides
- Testing of radiological instruments and methods and standards
- Measurements in support of important policy domains like radioactive waste management, decommissioning of nuclear facilities, metal scrap industry, NORM industry and early warning monitoring networks
- Development and testing of procedures and instruments for nuclear security and detecting illicit trafficking of nuclear materials

User institutions

- Research Demokritos



We appreciated the competences and expertise present in the ActUsLab, combined with up-to-date analytical instruments to provide an all-round characterization of the materials produced in the available facilities.

"

nly a few facilities are available worldwide where actinide materials can be safely investigated. Among these, a prominent position is occupied by the Actinide User Laboratory (ActUsLab) operated by the JRC in Karlsruhe. Actinides are heavy elements at the end of the periodic table. They are the backbone of nuclear fission technologies for electricity supply, with important applications in other strategic fields, from water management to space exploration and human health.

Actinides exhibit very peculiar, diverse and complex chemical and physical properties, they can in particular display multiple allotropes (different structural forms), remarkable orders (magnetic, multipolar, hidden, topological...), unconventional super-conductivity and many other phenomena at the forefront of current scientific knowledge. Besides fundamental science interests, achieving a deep understanding of actinides is vital to ensuring a safe deployment of civil nuclear technologies.

Uranium-Graphene, improved irradiation targets for isotopes production: https://doi.org/10.1038/s41598-018-26572-5

the tee co

Scientists from the University of Padova and the Legnaro National Laboratories of INFN (Italy) are using the JRC Karlsruhe facilities PAMEC and FMR to develop novel and more efficient irradiation targets for radio-isotopes production at accelerator centres. For the first time, graphene, was used to produce uranium carbide targets. Extensive characterization studies showed that using graphene as starting material affects the target properties in terms of composition, grain size, porosity, thermal diffusivity, and thermal conductivity. A remarkable result is that the thermal conductivity increases substantially. This, in turn, will result in a higher production yield of radio-isotopes of interest for nuclear medicine applications and for fundamental studies in nuclear physics.



der extreme conditions Acronym: PAMEC

The laboratory consists of an ensemble of state-of-the-art installations designed for preparation and studies of actinide materials

The facility includes devices for measurements of crystallographic, magnetic, electrical transport, and thermodynamic properties as well as facilities for Np-237 Mössbauer spectroscopy, and a modular surface science spectroscopy station allowing photoemission, atomic force microscopy, and electron scattering measurements.

Several physical properties can be measured under extreme conditions of temperature, pressure, external magnetic field and chemical environment to ensure safety of current and future nuclear civil applications. This allows exploring actinide materials in multiple dimensions with the ambitious aim of building theoretical models that not only account for measured properties but would also predict properties of

Properties of actinide materials un- the material and related materials in any external conditions.

Priority topics

- Preparation of actinide compounds in various forms (thin film, bulk polycrystal, single crystal) and small quantities, suitable for physical measurements
- Characterisation of actinide materials by X-ray diffraction
- Measurements of their physical properties by a large array of microscopic and macroscopic techniques under magnetic field and pressure
- Preparation of samples for external measurements in large facilities (synchrotrons, neutron sources, ac-
- Fundamental research on materials and methods related to nuclear safety
- Novel technologies for the produc- Forschungszentrum Jülich tion and use of radio-labelled com- • INFN Legnaro pounds in nuclear medicine for the • University of Copenhagen benefit of cancer patients in Europe and worldwide

Unique experimental station for sputter deposition and spectroscopy of actinide systems. The local staff, both scientific and technical, is of very high standard

extreme conditions of temperature, • Corrosion studies of fuel samples in the frame of nuclear fuel safety or waste management (thin films preparation as model of fuel surface and interaction study with controlled atmosphere)

User institutions

- Charles University

- University of Ferrara
- University of Padova





Fuels and material research Acronym: FMR

The FMR laboratories provide the scientific basis for the objective assessment and modelling of the safety-related behaviour of nuclear materials, with emphasis on nuclear fuels under normal and abnormal operating

conditions, serving European and international authorities as well as academic and research organisations. The main activities of the FMR laboratories involve the synthesis and characterisation

of the FMR laboratories involve the synthesis and characterisation of actinide-bearing materials (including plutonium and minor actinides). Standard and advanced methods are employed, such as sol-gel precipitation, powder blending and pressing, conventional and spark plasma sintering, encapsulation techniques, x-ray diffraction, vibrational spectroscopy (Raman and infrared), electron microscopy (scanning, transmission, and focused ion beam), drop and differential scanning calorimetry, Knudsen effusion mass spectrometry, dilatom-

etry, indentation, laser heating/laser

flash for the measurement of thermophysical properties including melting.

Priority topics

- Synthesis and characterisation of actinide-bearing materials relevant for the assessment of nuclear safety standards (oxides, ceramics, etc...)
- Safety characterisation of new forms of nuclear fuels, including molten
- Laboratory simulation of nuclear power plant severe accident conditions
- Advanced methods for the synthesis of nuclear material assemblies, for Generation IV nuclear power plants, including transmutation targets, or for space applications
- Exploratory research for the development of new scientific concepts, testing of new equipment or materials

User institutions

- Institut de Chimie Séparative de Marcoule - CEA Marcoule
- University of Hasselt

It's a nice working environment with a lot of technical equipment and experienced workers.

"


Hot cell laboratory Acronym: HC-KA

The Hot cell laboratory in Karlsruhe is a unique facility in Europe and an ensemble of state-of-the-art installations designed for research on analyses and behaviour of nuclear spent fuel and radioactive waste. It consists • R&I activities for the characterisaof 24 shielded hot cells where highly radioactive materials can be received, handled, examined and returned to • R&D on the stability and safe conditheir owners.

The team that manages the Hot cell laboratory conducts R&I activities jointly with the Member States in the field of nuclear safety of spent fuel, radioactive waste and decommissioning. It supports the Member States with frontier infrastructure and scientifictechnical expertise, contributing to the implementation of safe, cost effective solutions leading to green field sites, encompassing innovative recycling and robust long-term storage of waste, and providing knowledge transfer to present and future generations.

- Applied research on materials and methods related to the spent fuel nuclear safety
- Spent fuel long term mechanistic release process of interest for geological disposal
- tion of radioactive waste including new waste forms
- tioning of damaged fuel ("corium")





Laboratory for environmental & mechanical materials assessment

o ensure safe operations, it is crucial that nuclear reactor components like reactor vessels, heat exchangers, pipes and fuel claddings are able to function reliably for very long time during operation of a nuclear reactor. Material testing is central to demonstrate safety and is by necessity generally based on accelerated tests with higher loads, temperatures or more aggressive environments than encountered during operation of the reactor, while at the same time using also small material samples.

The JRC's environmental and mechanical materials assessment (EMMA) facilities in Petten, the Netherlands, support the development of European and International codes & standards for components and materials used in current and next-generation nuclear reactors.


The EMMA facilities focus on material testing at high temperatures and in corrosive environments using test samples from the micro to the macro-scale. Most of the research is linked to international and European projects involving national research laboratories, academia as well as industry. The development of a European standard for the miniature test, "EN 10371 metallic materials — small punch test method", led by EMMA scientists, is an example of a recent achievement. The open access to the EMMA facilities started in 2020.

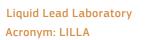
Assessment of nuclear power plants core internals

Acronym: AMALIA

AMALIA consists of five water loops providing and analysing water for AMALIA autoclave test facilities. The water loops include state-of-the-art water chemistry sensors such as conductivity, pH, dissolved oxygen and hydrogen sensors. Furthermore, it provides a low and high pressure pump including back-pressure regulators and pulsation dampeners to provide water circulation and needed water pressure for test facilities.

- Safety and reliability of nuclear components for current and future nuclear systems
- Support to the development and adaptation of European codes and standards
- Development of advanced test methods for material characterization
- Characterisation of mechanical properties of candidate and new corrosion-resistant high-temperature materials, including surface modifications and welded joints
- Prediction of design life of new materials, remaining life of service-exposed materials including welded joints subjected to operational conditions by mechanical tests, modelling and microstructural analysis
- Characterisation of tensile and creep properties using standard and subsize specimen and small punch tests
- Characterisation of ageing effects for key material properties





Liquid Lead Laboratory is specially designed for mechanical tests of ma- • Support to the development and terials in liquid lead with controlled dissolved oxygen concentrations for temperatures up to 650°C.

It gives the possibility to study liquid metal embrittlement phenomena / environmentally assisted cracking, and the effect of stress, temperature and oxygen content in lead on corrosion mechanisms, as well as to test lead chemistry instrumentation.


Supporting 3D profilometry, microstructural analysis (light optical microscope, scanning electron microscope with energy dispersive X-ray spectrometry, and Vickers micro hardness (0.1 kg - 20 kg) are also offered.


- Safety and reliability of nuclear components for future nuclear systems
- adaptation of European Codes and Standards
- Characterisation of mechanical properties of candidate and new corrosion-resistant high-temperature materials, including surface modifications and welded joints
- Development of test and assessment methods as well as instrumentation to achieve easier and more reliable estimates of material properties using sub-size or miniaturised specimens
- Imaging techniques for opaque medium

Micro-Characterisation Laboratory Acronym: MCL

The Micro-Characterisation Laboratory is dedicated to the experimental in- • High temperature nanoindentation vestigation of materials performance in terms of microstructure and micromechanics. The lab provides insight into the complex coupling between microstructure, its defects and the mechanical behaviour of small volumes of metals, ceramic materials, • polymers and composites of interest to the safe operation of nuclear installations. MCL installations also support the production of radio-isotopes for non-power nuclear applications through the development and characterisation of nanomaterials-based irradiation targets prepared via spark ablation technology.

- Microcharacterisation of materials of nuclear interest
- of metals, alloys and composites
- Development of new micro-mechanical testing methodologies
- Support to the development of predictive mechanism-based multiscale models of material behaviour
- Effects of material degradation sources in nuclear environments (irradiation, high temperature, corrosion)
- Understanding of small scale plasticity
- Physical methods of producing nanoparticles for non-power nuclear applications





Structural materials performance assessment laboratories Acronym: SMPA

Structural materials performance • Support to the development and assessment laboratories include the following test machines: Universal test machines for tensile, fa- • Development of test procedures and tigue, fracture, creep-fatigue, slow strain rate tensile (SSRT), creep-fatigue crack growth, small punch, and small punch creep testing. The lab also has Charpy impact hammers for frac- • Data in support of model developture toughness testing and uniaxial creep test machines. Moreover, following post-test equipment is available: 3D profilometry, SEM (EDX, WDX), optical microscope, X-ray diffraction (XRD), and Vicker's micro hardness (0.1kg - 20kg).

- Safety and reliability of nuclear com-
- adaptation of european codes and standards
- instrumentation with available test equipment to achieve simpler, more reliable or non-standard tailored data and estimates of material properties
- ment and validation for prediction of design life of new materials and remaining life of service-exposed materials including welded joints
- Characterisation of tensile and creep properties by uniaxial and small punch tests and creep-fatigue properties of new and service-exposed materials using standard and miniaturised specimen tests

This publication is a report by the Joint Research Centre, the European Commission's science and knowledge service. The scientific output expressed does not imply a policy position of the European Commission. Neither the European Commission nor any person acting on behalf of the Commission is responsible for the use that might be made of this publication.

More information on open access to JRC research infrastructures and the training and capacity building programme for Enlargement and Integration countries in JRC research infrastructures can be found on the EU Science Hub at https://ec.europa.eu/jrc/en/research-facility/open-access/ training

EU Science Hub https://ec.europa.eu/jrc

https://publications.jrc.ec.europa.eu/repository/handle/JRC123699

JRC123699

PDF ISBN 978-92-76-34190-1 doi:10.2760/562421 Luxembourg: Publications Office of the European Union, 2021

© European Union, 2021



The reuse policy of the European Commission is implemented by the Commission Decision 2011/833/EU of 12 December 2011 on the reuse of Commission documents (OJ L 330, 14.12.2011, p. 39). Except otherwise noted, the reuse of this document is authorised under the Creative Commons Attribution 4.0 International (CC BY 4.0) licence (https://creativecommons.org/licenses/by/4.0/). This means that reuse is allowed provided appropriate credit is given and any changes are indicated. For any use or reproduction of photos or other material that is not owned by the EU, permission must be sought directly from the copyright holders.

All content © European Union, 2021, except: page 1, 2, 4, 18, 22, 28, 31, 40, 57, 61: Sunward5; page 6: entelechie, source: stock.adobe.com (unless otherwise specified)

How to cite this report: Jenet, A., B. Acosta-Iborra, L. Aldave de la Heras, Y. Aregbe, J. Barrero, K. Boboridis, S. Bremer-Hoffman, M. Bruchhausen, R. Caciuffo, E. Colineau, P. Colpo, R. Eloirdi, D. Gilliland, J. Heyse, M. Hult, M. Lamperti Tornaghi, T. Malkow, F.J. Molina, C. Nieuweling, K.-F. Nilsson, R. Novotny, S. Oberstedt, P. Pegon, M. Peroni, A. Pfrang, A. Plompen, A. Ruiz-Moreno, P. Schillebeeckx, S.-Z. Schmidtler, B. Sokull-Kluettgen, F. Taucer, G. Tsionis, K. Tuček and S. Vegro. Open access to JRC research infrastructures. Publications Office of the European Union, Luxembourg, 2021. ISBN 978-92-76-34190-1, doi:10.2760/562421, JRC123699

The authors would like to thank Stephan Lindner for his work on layout and design of the printed version.

GETTING IN TOUCH WITH THE EU

In person

All over the European Union there are hundreds of Europe Direct information centres. You can find the address of the centre nearest you at: https://europa.eu/european-union/contact_en

On the phone or by email

Europe Direct is a service that answers your questions about the European Union.

You can contact this service:

- by freephone: 00 800 6 7 8 9 10 11 (certain operators may charge for these calls),
- at the following standard number: +32 22999696, or
- by electronic mail via: https://europa.eu/european-union/contact_en

FINDING INFORMATION ABOUT THE EU

Online

Information about the European Union in all the official languages of the EU is available on the Europa website at: https://europa.eu/european-union/index_en

EU publications

You can download or order free and priced EU publications from EU Bookshop at: https://publications.eu-ropa.eu/en/publications. Multiple copies of free publications may be obtained by contacting Europe Direct or your local information centre (see https://europa.eu/european-union/contact_en).

The European Commission's science and knowledge service

Joint Research Centre

JRC Mission

As the science and knowledge service of the European Commission, the Joint Research Centre's mission is to support EU policies with independent evidence throughout the whole policy cycle.



EU Science Hub

ec.europa.eu/jrc



@EU_ScienceHub



EU Science Hub- Joint Research Centre



in EU Science, Research and Innovation



EU Science Hub

